



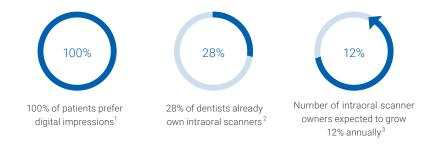
•

Unleash Your Clinic's Potential

Scanning Reimagined

Medit has been at the forefront of realizing the easy entry into digital dentistry. Our innovation will improve your patient's experience.

How can we develop a product beyond users' imagination? How should we incorporate our advanced scanning technology and 20 years of engineering know-how?



We believe that digital dentistry will unleash your clinic's potential.

Imagine how digital dentistry can change you, your patients, and your lab partners' lives.

To this end, Medit never stops evolving scanning systems with continuous product upgrades.

Medit reimagines the scanning.

 Mangano, A., Beretta, M., Luongo, G., Mangano, C., & Mangano, F. (2018). Conventional Vs Digital Impressions: Acceptability, Treatment Comfort and Stress Among Young Orthodontic Patients. The open dentistry journal, 12, 118–124. https://doi.org/10.2174/1874210601812010118
Mazda, J. (2019). Trends in Dentistry. Inside Dentistry, 15(1). https://www.aegisdentalnetwork.com/id/2019/01/trends-in-dentistry

3 Intraoral Scanners Market: 12% CAGR Growth During 2020-2024: Technavio. (2020, October 22). Retrieved January 26, 2021, from https://www.businesswire.com/news/home/20201022005895/en/Intraoral-Scanners-Market-12-CAGR-Growth-During-2020-2024-Technavio

First Look at the Medit *i*700

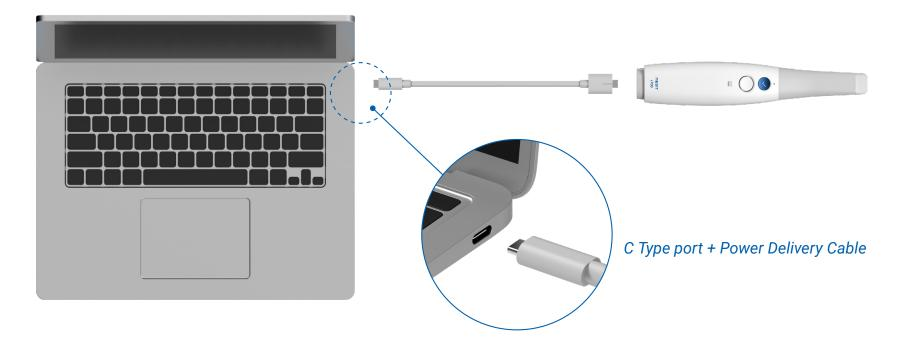
Medit *i*700 makes the scanning experience a comfortable one for both the dentist and patient. With both powerful hardware and intelligent software, the full-feature Medit *i*700 is the key to unleash your clinic's full potential.





Medit Plug & Scan

Unlike the most scanners in the market, Medit *i*700 can be directly connected to the PC using power delivery cable without power hub and extra cables. This new feature of Medit *i*700 improves the mobility and the maintenance.



Medit Link

Medit Link is a **fully open system** for you.

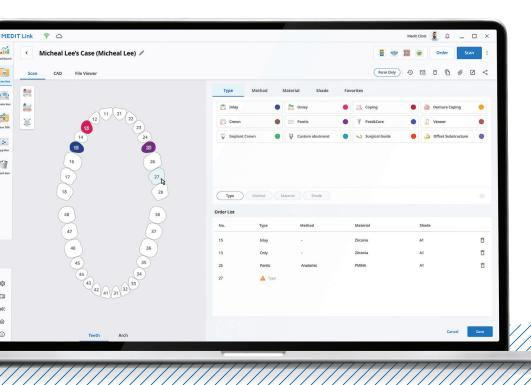
Scan with free intelligent fea mprove consultation experie Enhance your communicatio

Medit is one of the fastest co Users can get a renewed sca

Minimum System Requirement: USB Type-C / USB Power Delivery 5V, 3A Power delivery support

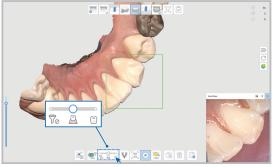


- Scan with free intelligent features and apps specialized for your dental procedures.
- Improve consultation experience with your patient to provide better treatment options.
- Enhance your communication with labs through a real time cloud-based system.
- Medit is one of the fastest companies in the industry to provide software upgrades.
- Users can get a renewed scanner with improved performance and new features through software upgrades alone.



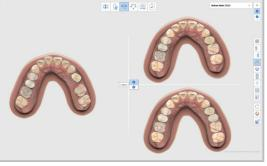
Scan & Communicate

Smart Scan Filtering

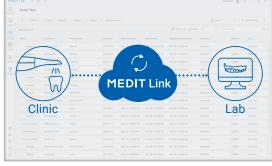


Remove unnecessary soft tissue data which is one Help the patient visualize potential results of an of the biggest challenges when performing scans. orthodontic treatment.

Medit Ortho Simulation



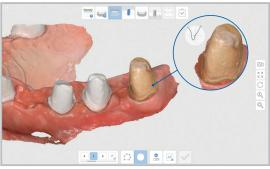
Cloud-based Service



Store all data in the cloud. Work on your original scans, archive your digital impressions and orders, manage your cases wherever you are.

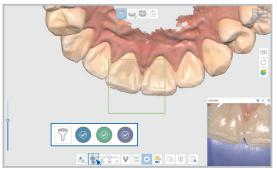
Treatment Types

Margin Line Creation



Choose between allowing the system to automatically generate the margin line for any tooth or create it manually.

Smart Color Filtering



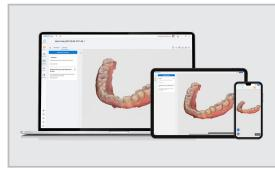
Automatically filter the color out during scanning, reducing the number of artifacts and making retraction easier.

Medit Smile Design




Show the patient their future smile or help them Experience smoother communication, with partners. envision a braces treatment

Web Viewer & Case Talk



View scan data on any device and share notes. All data is stored securely.

Medit Crown Fit



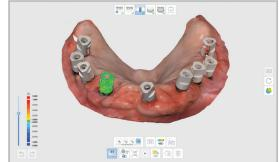
Conduct a modeless crown fitting. The software can reveal where alterations may be needed.

Denture Scanning



Scan edentulous patients, or the inner surface of the denture. Use wax rims or dentures to perform occlusal alignment.

A.I. Scanbody & Abutment matchig



Abutments and scan bodies are automatically matched and aligned with the scan data. Use this function for downstream work such as CAD.

Impression Scanning

🚈 🕂 Retrig 🗸 🚺

Get the data from the hard-to-scan areas using an Scan your patient's face, import 3D face data and impression, scan it, and combine with the intraoral bone data, and align all these data sets to get a data.

Face Scan



more comprehensive final result.



Dr. Marko Tadros Prosthodontist



Dr. Michael Scherer Prosthodontist Hea

The *i*700 is a technological showcase in every aspect. Medit has done it again by providing an even faster, more accurate scanner for daily clinical practice.

We were lucky to start using Medit when they were new to the orthodontic

and clear aligner market. The Medit scanners since then, first the i500 and

now the *i*700, and the team behind them, have changed the way we provide

The new Medit *i*700 easily and predictably integrated into every part of my digital dentistry focused office and laboratory. From scanning to design, to printing and milling, Medit has figured out how to make it all work!



Dr. Vas Srinivasan

Orthodontist



Prof. Katalin Nagy OMS, Prosthodontist

I am grateful for Medit's unceasing desire to improve the standard of care in digital dentistry. The creation of a virtual model using 3D data has proven invaluable to both my students and patients when it comes to every aspect of care including diagnosis, planning, and treatment acceptance.



dental care to our patients.

Dr. Mark T. Murphy General Dentist

The *i*700 has truly exceeded all my expectations and simplified my Sleep practice. It's fast, light, and small, yet it captures a large scan area. The reversible tip, remote control button, and built-in UV disinfection capability were fantastic surprises too.



Dr. Isaac Tawil General Dentist

The *i*700 has become my go-to scanner. I have been astounded by the speed and quality. The angulated mirror has made capturing the inter-proximal contacts significantly easier. Another major innovation from the company quickly establishing itself at the top of the intraoral scanning field.



Hear what our users say about their experience

Use Medit *i*700 scan data for a wide range of applications

Your Medit Link open system enables you to use your scan data for all kinds of workflows, with any software that allows the import of STL, PLY and OBJ files. This means that you can use our scan data for:

Clear aligners | Crown and bridges | Implant-supported restorations | Full and partial dentures Orthodontics | Implant surgical guides | Sleep apnea devices | Dental models | 3D printing...



Enjoy working with a variety of partners on different projects!

Our Medit Community

Our users have always been at the heart of all that we do, and we're proud to have built a community that not only gives us constant feedback and suggestions but also actively supports and helps one another. For our efforts in community-building, we received the Best Community Support award at the iDD Intraoral Scanner Awards 2020.

But we didn't just build a community. We also built a resource library for you to learn on the go. You can check out video tutorials on our Medit Academy YouTube channel or read help articles in our Help Center.

Beyond the training and support from our distribution partners, you can also reach out to our dedicated tech support team if you have any questions or encounter any issues.

This means that you never need to worry about being alone in your scanning journey.

So what are you still waiting for?

...and more!



Join the digital dentistry revolution and enjoy the Medit experience.>>







User Group

Medit Academy

Help Center

Specifications

Category		Medit <i>i</i> 700	
Scanning technology	Scanning frame	Up to 70 FPS	
	Imaging technology	3D-in-motion video technology 3D full color streaming capture	
	Light source	LED	
	Anti-fogging technology	Adaptive anti-fogging	
Accuracy	Full-arch	10.9µm ± 0.98	
Handpiece	Dimensions	248 x 44 x 47.4 mm	
	Weight	245 g	
Tip	Tip size	22.2 x 15.9 mm	
	Mirror angle	45-degree angle Easier to scan distal molar area	
	Scan area	15 x 13 mm	
	Autoclavable	Up to 100 times	
		Autoclave 121°C 30 mins Autoclave 134°C 4 mins	
	Reversible Tip	Yes	
Special mode	Remote control mode	Yes	
	UV-C disinfection	Yes	
Cable	Length	2.0 m / Handpiece Detachable	
	Connectivity	USB 3.1 Gen1 (C Power Delivery)	

Recommended System Requirements

Category	Laptop Recommended	Desktop Recommended	
CPU	Intel Core i9 - 10980HK	Intel Core i9 - 10900K	
	AMD Ryzen 9 4900H/5900H	AMD Ryzen 9 5900X	
RAM	32 GB		
Graphic	Nvidia GeForce RTX 2070/2080/3070/3080/3090 Above 8GB		
	ing Radeon)		
OS	Window 10 Pro 64-bit		



Scanning Reimagined, MEDIT

Through innovation and customer care, we drive the digital dentistry revolution. We believe that through addition of advanced scanning technology to digital dentistry we are giving dentists the tools they need to provide better care to their patients. As the scanning company most trusted by consumers, we work hard to create new, previously unimagined possibilities for scanning through better innovation and customer care.

SLOVENIA, BIH, MONTENEGRO, MACEDONIA, KOSOVO, ALBANIA

INTERDENT d.o.o. · Opekarniška c. 26 · SI - 3000 Celje T: +386 (0)3 425 62 12 · E: info@interdent.cc · www.interdent.cc

CZECH REPUBLIC

INTERDENT s.r.o. · Foerstrova 12 · CZ - 100 00 Praha T: +420 274 783 114 · E: interdent@interdent.cz

CROATIA

INTERDENT d.o.o. · Vinogradski odvojak 2d · HR - 10431 Sveta Nedelja T: +385 (0)1 387 3644 · E: interdent@interdent.hr

REPUBLIC OF SERBIA

INTERDENT d.o.o. · Zemunska 22 · RS - 11070 Novi Beograd T: +381 (0)11 217 53 74 · E: interdent.bg@gmail.com

SLOVAKIA

INTERDENT SK s.r.o. · Za dráhou 21 · SK - 902 01 Pezinok T: +421 (0)903 418 001 · E: interdent@interdent.sk

